## CAEMI Breakout: Boats that Float!



The California Statewide Early Math Initiative is funded by the California Department of Education, Early Learning and Care Division and the California State Board of Education.

### **Boats that Float!**



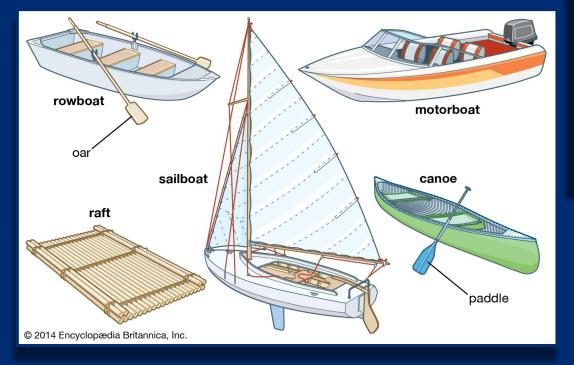
#### • MATERIALS NEEDED:

- Materials from CoP #4 Bag:
  - Squares of tin foil
  - Marbles
- Medium size bowl, plastic bin or tub
- Water
- Additional materials: other small objects to try in your boat (ex. Coins, small plastic toys, etc.)

### Where is the STEAM?

<b>S</b> cience	
Technology	
Engineering	
Art	
Math	

## **TYPES OF BOAT**





## DESIGNS BASED ON CARGO







# DESIGNS BASED ON MATERIAL





### **1ST DESIGN CHALLENGE!** Design a boat that will float and hold some marbles.

2ND DESIGN CHALLENGE! Design a boat that will float and hold more marbles than your first boat.

#### REFLECTION

## What adjustments did you make in your 2nd design and why?

## UNIQUE BOATS

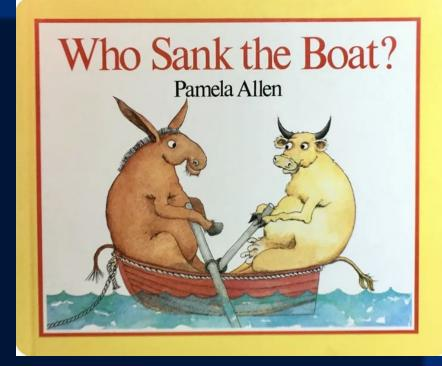





#### FLOATING INSTRUMENT PLATFORM (FLIP)

### **Research Platform FLIP** 10 10 1a 8 5) BACK TO HORIZONTAL FLIP

## CHILDREN'S BOOKS





## **MORE BOATS!**





## SRD DESIGN CHALLENGE! Find 2 more items you want to test to see if they sink or float.

 Can you find another item you could use to build a boat?

### Where is the STEAM?

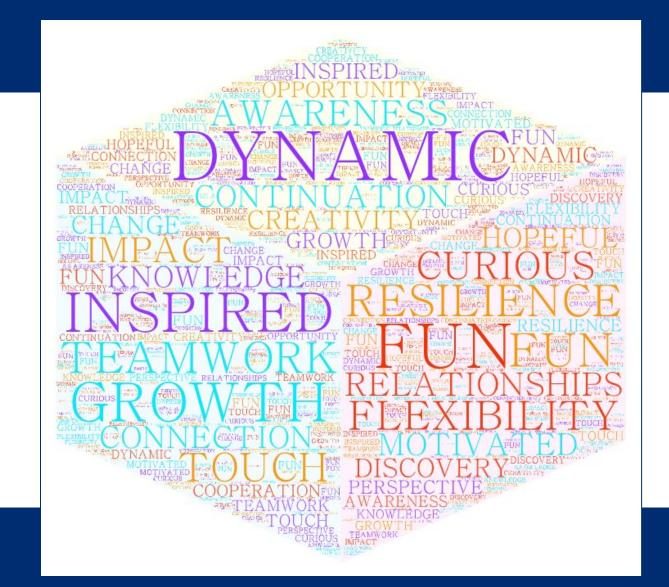
<b>S</b> cience	
Technology	
Engineering	
Art	
Math	

## ACTIVITY GUIDE

#### aims **BOATS THAT FLOAT** GRADES K-3 -MATERIALS Small squares of aluminum foil Ruler · Plastic tub or bowl filled with water Small items such as crayons, pennies to test your boat's buoyancy CREATE OBSERVE PLAY Using the aluminum square design Add one object at a time to Make a boat with a different a boat that you think will still float your boat. What happens? design. Add the same objects when you add objects in it. or test buoyancy with different objects. **KEY CONCEPTS QUESTIONS TO ASK** THINGS TO NOTICE • What shapes are you using · Child's joy and excitement Physical Science in your boat design? as they design and build Explore buoyancy, density and gravity as they relate their boat. · How can you design a boat to floating. that will hold the most · Child's wonderment as they Engineering objects? float their boat and as Explore different design objects to it. • What would happen if you concepts as they build their used a different material to How the child works with boats. build your boat? the materials. If your boat doesn't float, • What are they curious what changes can you about? make to your design that might help it float. **VIDEO RESOURCES CHILDREN'S BOOKS** Video: Why do ships float? Who Sank the Boat? by Pamela Allen Video: Why do ships float? What Floats in a Moat? by Lynne Barry Archimedes Principle O @AIMSCENTER f 🕑 🖗 @AIMSED AIMSCENTER.ORG

## CAEMI 2020-21 Reflection







#### The CAEMI Work

How did what another group share relate to your CAEMI work?

#### **INSPIRATION**

How might you be inspired by other organizations' stories?

## Flipgrid




#### Connections

What videos connected with you?

#### **COMMUNITY OF PRACTICE LANDMARKS**

How will this journey help you chart your path ahead?



CA Early Math Project - Children's Literature

### After this slide is templates

## **SECTION TITLE** Presentation Subtitle



#### Where's the STEAM?

**REFLECTION** 

### QUESTION

### TOPIC 1

Description





Description

TOPIC 1

Description



## TEXT

#### Subtext



### FOOD FOR THOUGHT Quote here AUTHOR



**REFLECTION** 

### QUESTION

### **IDEA** Subtitle

#### Description









#### TOPIC 1

Description

TOPIC 1

Description

TOPIC 1

Description

### **DESCRIPTION OF VIDEO/PHOTO**



## UNIFYING IDEA

**TOPIC 1** Description

**TOPIC 2** 

Description

**TOPIC 3** 

Description

### **THANK YOU!**

Presenter A, Title

Email@AIMScenter.org

**Presenter B**, *Title* Email@AIMScenter,org



### AIMSCENTER.ORG/CAEMI-INSTITUTE-2020

### REFERENCES

Reference